

SOLIS BIODYNE OÜ

E: info@solisbiodyne.com T: +372 7409 960 F: +372 7402 079

SolisFAST® Master Mix

Fast singleplex and multiplex endpoint PCR assays!

solisbiodyne.com



Features

- Fast less time from sample to results
- Accurate reliable results in single- and multiplex assays
- Stable 1-2 months stable at room temperature*
- Trustworthy avoid carry-over contamination with UNG mixes and get reliable results in Sanger sequencing applications

Use mixes to reduce set-up time even more. Add only primers, nuclease free water and DNA template.

* SolisFAST® Master Mixes are 2 months stable at 25°C and SolisFAST® Master Mixes with UNG are 1 month stable at 25°C.

SolisFAST® Master Mix is a 5x-concentrated solution for fast singleplex and multiplex endpoint PCR assays. The mix allows amplification of up to 5 kb fragments from low complexity DNA templates (e.g. lambda, plasmid DNA), and up to 3 kb from complex DNA templates (e.g. human genomic DNA). Combining our novel *in-silico* designed SolisFAST® DNA Polymerase with the Stability TAG [1][2][3], increased tolerance to inhibitors and optimized buffer, this mix offers robust PCR, accurate target detection, ice-free shipping and reaction set-up.

Results in 20 minutes!

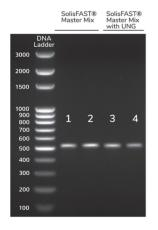


Figure 1. SolisFAST® Master Mixes are suitable for 'slow' and 'fast' PCR cyclers. HIRA gene fragment (515 bp) from human gDNA was amplified using SolisFAST® Master Mix (lane 1-2) and Master Mix with UNG (lane 3-4). Fast cycling settings (initial activation 1 min at 98 °C; denaturation 5 sec at 98 °C, annealing/extension 20 sec at 60 °C, 25 cycles) were used on Biometra T1 Thermocycler (lane 1 and 3) and Eppendorf® Mastercycler® X50s (lane 2 and 4).

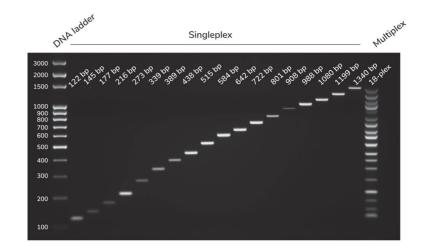
PCR cycler	Cycler's ramp rate	PCR run time (min)
BiometraT1 = 'slow' machine	5 °C/sec	26
Eppendorf X50s = 'fast' machine	10 °C/sec	20

Worldwide ice-free shipping!

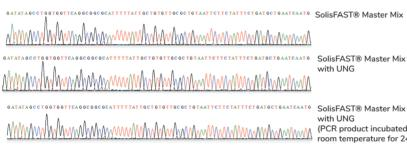
Excellent singleplex and multiplex PCR results!

Figure 2. Equal performance of SolisFAST® Master Mix in singleplex and multiplex assay.

Eighteen fragments of human gDNA (ranging from 122 to 1340 bp) were amplified in singleplex and multiplex PCR. Amplifications were performed as a single run on Eppendorf® Mastercycler® X50s using 3-step cycling program optimized for multiplex assays (initial activation 2 min at 98 °C; denaturation 10 sec at 98 °C, annealing 10 sec at 60 °C, extension 30 sec at 72 °C (30 cycles).



dUTP and UNG don't affect Sanger sequencing results!



with SolisFAST® Master Mix and Master Mix with UNG. The presence of UNG enzyme in PCR sample doesn't affect the sequencing results after 24-hour incubation of PCR products at room temperature.

Figure 3. Sanger sequencing of products obtained

Avoid carry-over contamination with mixes

SolisFAST® Master Mix (PCR product incubated at room temperature for 24 h) containing UNG!

Ordering information

Product	CAT. NO.	RXN / 20 μl
SolisFAST® Master Mix	24-01-0000S (free sample) 24-01-00001 24-01-00001-5 24-01-00020	50 rxn / 20 µl 250 rxn / 20 µl 5x (250 rxn / 20 µl) 5000 rxn / 20 µl
SolisFAST® Master Mix, Ready To Load	24-02-0000S (free sample) 24-02-00001 24-02-00001-5 24-02-00020	50 rxn / 20 µl 250 rxn / 20 µl 5x (250 rxn / 20 µl) 5000 rxn / 20 µl
SolisFAST® Master Mix with UNG	24-21-0000S (free sample) 24-21-00001 24-21-00001-5 24-21-00020	50 rxn / 20 µl 250 rxn / 20 µl 5x (250 rxn / 20 µl) 5000 rxn / 20 µl
SolisFAST® Master Mix with UNG, Ready To Load	24-22-0000S (free sample) 24-22-00001 24-22-00001-5 24-22-00020	50 rxn / 20 µl 250 rxn / 20 µl 5x (250 rxn / 20 µl) 5000 rxn / 20 µl



